

Halleluyah Aworinde & Segun Adebayo



## LEVERAGING TINYML FOR ACOUSTIC-BASED POULTRY HEALTH MANAGEMENT

Research Talk Presented at the Workshop on widening access to TinyML Network by Establishing Best Practices in Education held at ICTP, Trieste, Italy (July 3 – 7 2023)



## This is Bowen University!

- A 22-year-old foremost private University in Nigeria
- Located on a hill
- About 4hours drive from Lagos
- Average population of 5000 students





## Some of our Previous activities

- Leveraging Radio Telemetry and Data Analytics to track Fruit Bat Movement Pattern (Data Science Africa Research Grant)
- K'eyemaba: Pest Detection and Prevention using Unmanned Aerial Vehicle on Rice Farmland
- CNN-Based Crop disease detection on Cassava Farm
- Organised TinyML workshop bringing some students from four different Universities together for two days

Our works and challenges are geared towards providing solution to local challenges which can be scaled for global usefulness– **Glocalization of** *ideas!* 



# THE BASIS



Increase in consumption of animal products such as meat, milk and eggs in Nigeria but decline in production of these sources of protein

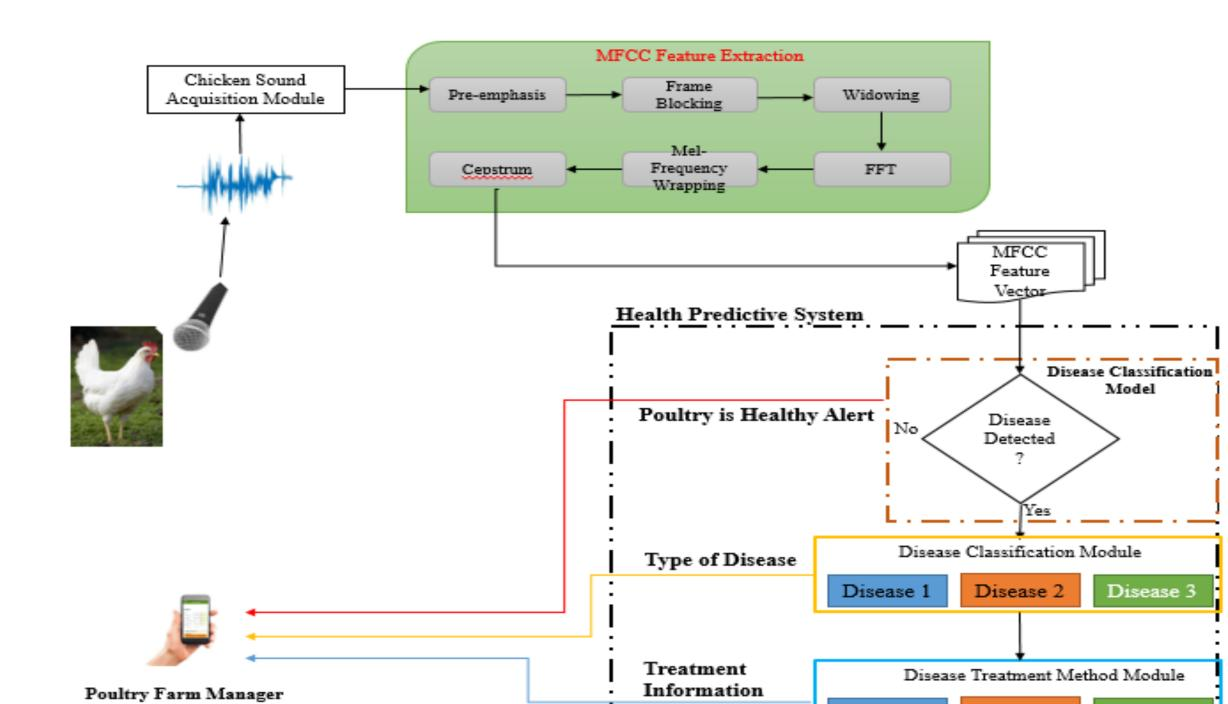
Major source of protein – poultry farms are faced with health challenges which leads to economic loss in poultry farm Growing concern of increasing food production by 25% to meet the needs of the growing population

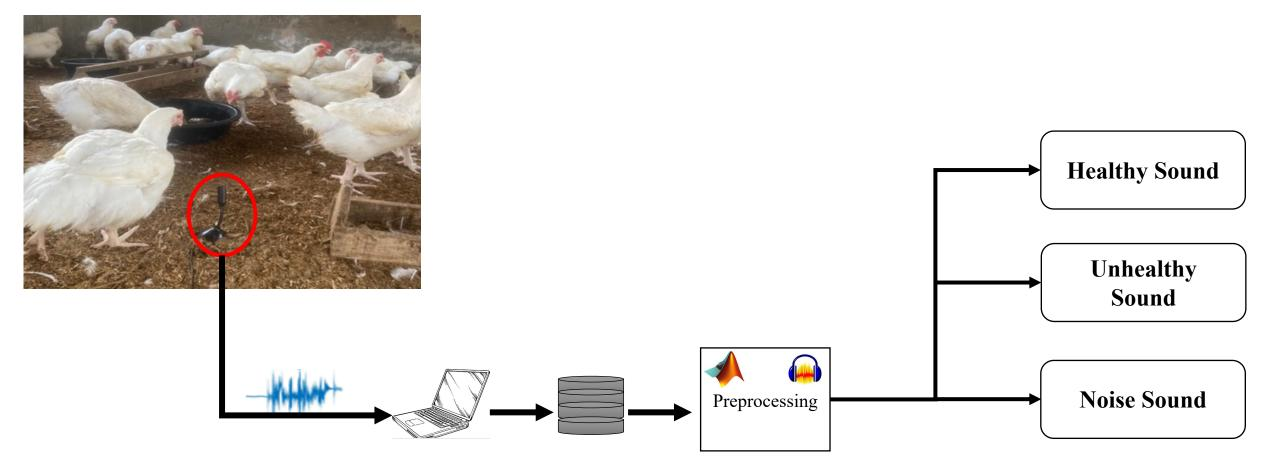
Hence, the need for early detection and prevention of poultry related health challenges



## **OUR FOCUS**

Paucity of Publicly available datasets on Environmental Sound Classification Most studies so far focus on specific species of chicken with many of these datasets not publicly available in open-source repository such as GitHub, Kaggle, etc. The work is set out to achieve gathering and annotation of large dataset of poultry vocals and acoustics under varying weather conditions for the purpose of stress detection and prevention to mitigate loss and thereby, maximize profit on poultry farms









8 WEEKS OLD

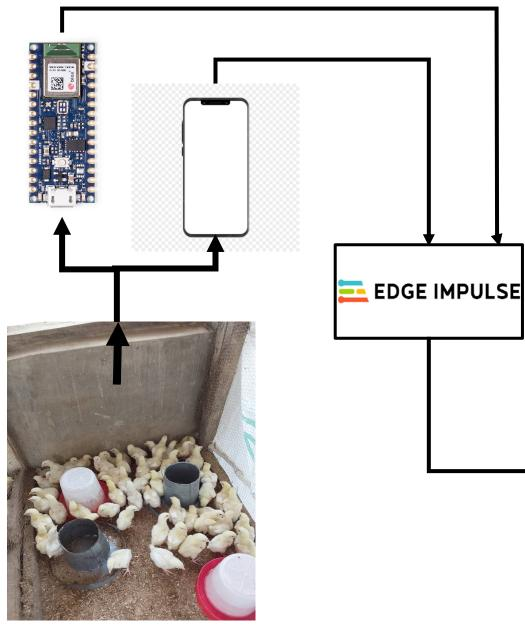
DAY OLD

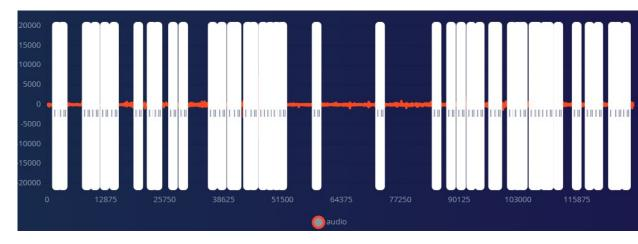
A total of 100 broiler chickens were collected and divided into two groups of 50 each. One of the group were treated for diseases while the other were not.



**2 WEEKS OLD** 

## DATA COLLECTION WITH SENSORS





Ξ	EDGE IMPULSE	Segun Adebayo / Chicken Audio											1						
_		Dataset Data explorer	Data sources   CS\	/ Wizard															
Ō	Dashboard																		_
•	Devices	DATA COLLECTED		TRAIN / TEST SPLIT 0% / 100% @			6		Collect o	lata									4
9	Data acquisition	4/3		0/07 100/0 0															
*	Impulse design	Dataset				t	4 5		Conne	<u>ect a device</u> to	start build	ling your da	ataset.						
	<ul> <li>Create impulse</li> </ul>							-	RAW DATA										:
۲	EON Tuner	Training (0) Test (47)				T	☑ :	3	Sick-bi	rd-sound-	1.s46								Ľ
24	Retrain model	SAMPLE NAME	LABEL	ADDED	LENGTH														
	Live classification	Sick-bird-sound-1.s47	Sick-bird-sound-1	Apr 17 2023, 14:59:15	15		1		10000 8000 6000										
Ż	Model testing	Sick-bird-sound-1.s46	Sick-bird-sound-1	Apr 17 2023, 14:59:15	1s		:		4000 2000		<b></b>								_
	Performance calibration	Sick-bird-sound-1.s45	Sick-bird-sound-1	Apr 17 2023, 14:59:15	15		:		-2000 -4000 -6000										
P	Versioning	Sick-bird-sound-1.s44	Sick-bird-sound-1	Apr 17 2023, 14:59:15	15		1		-8000 -10000										
Û	Deployment	Sick-bird-sound-1.s43	Sick-bird-sound-1	Apr 17 2023, 14:59:15	1s		1		0	103	207	311	415	519 wdio	623	727	831	935	
GETT	TING STARTED	Sick-bird-sound-1.s42	Sick-bird-sound-1	Apr 17 2023, 14:59:15	1s		I				V	iuuio							
	Documentation	Sick-bird-sound-1.s41	Sick-bird-sound-1	Apr 17 2023, 14:59:15	1s		:					▶ 0:00	/ 0:00 —		• :				
•	Forums	Sick-bird-sound-1.s40	Sick-bird-sound-1	Apr 17 2023, 14:59:15	15		ı												

# **DATASET DESCRIPTION**

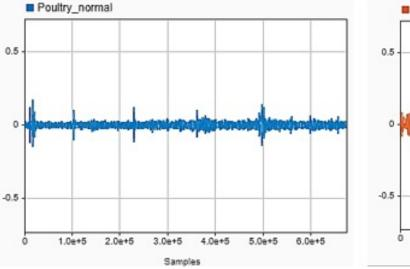
The dataset contains 346 audio signal files and grouped into three folders: healthy, noisy, and unhealthy.

There are 139 audio files in the healthy folder, 86 in the noise folder, and 121 in the unhealthy folder.

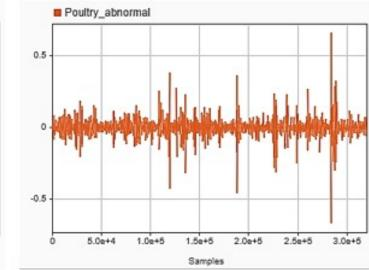
The audio signal file have a range of 5 seconds to 45 60 seconds length.

The selected sound segments in the unhealthy folder include chicken cough, snore and rale sound.

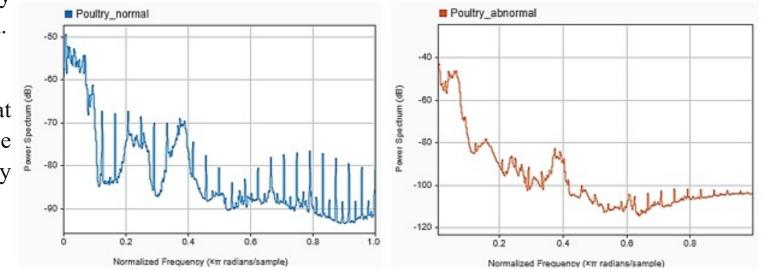
The Noise folder contain sound segments that include background noises (e.g., moving vehicle and human voices) and sound created by poultry bird activities (e.g., feeding, pecking one another).



(a)

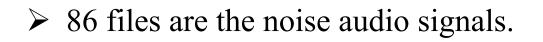


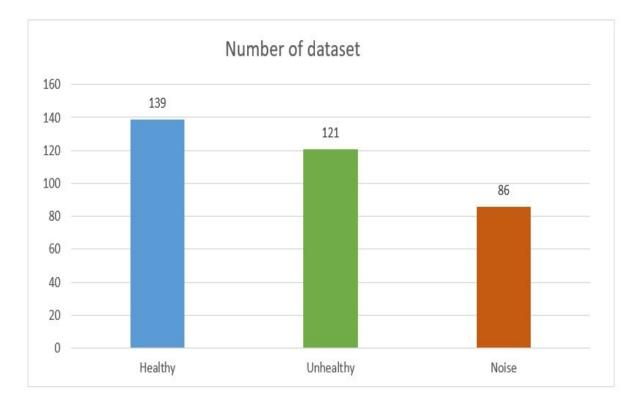
(b)

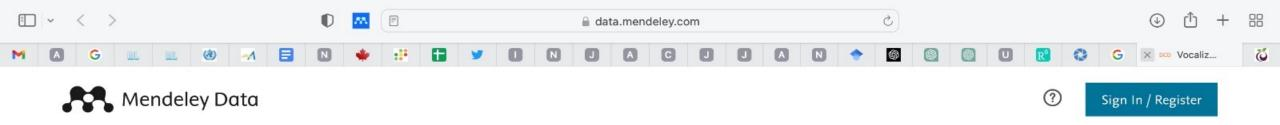


### **Dataset Description**

- A total of 346 audio signal files were successfully collected from the poultry farm. This dataset comprises of
- 139 files that represent healthy audio signals,
- 121 files represent unhealthy audio signals, and







### Poultry Vocalization Signal Dataset for Early Disease Detection

Published: 12 June 2023 | Version 1 | DOI: 10.17632/zp4nf2dxbh.1 Contributors: Halleluyah Aworinde, Segun Adebayo, Akinwale Akinwunmi, Olufemi Alabi, Adebamiji Ayandiji, Olaide Oke, Abel Oyebamiji, Adetoye Adeyemo, Aderonke Sakpere, Kizito Echetama

#### Description

The aim of generating this dataset is to deliver open, accessible and quality machine learning dataset for Poultry farm management. The dataset contains a total of 346 audio signal files which are divided into three folders: healthy, noise and unhealthy. The healthy folder contains 139 audio files, noise folder has 86, while unhealthy folder has 121 files. The audio files are saved in .wav file format.

Download All 869 MB (i)

#### Files

Chicken\_Audio\_Dataset

#### Steps to reproduce

Bowen University poultry research farm was used as the experimental environment where total number of day-old chicks were acquired and divided into two groups. The first group was treated for respiratory diseases and the other group was not treated for respiratory diseases. The chicks were then placed in a controlled environment, separately from each other, and microphones were positioned at a suitable distance from the birds to avoid background noise and other sounds that may interfere with the analysis. Data was collected at 96 kHz with 24-bit samples. The audio data collection process occurred continuously, three times daily (morning, afternoon and night) for a period of 65days. During this period, food and water are readily available to the birds at all times. After 30 days, the untreated group developed respiratory disease which was evident in their sound. These data were also captured as unhealthy. Audio signals of poultry chickens were collected and stored in MA4 and later converted to WAV format.

Dataset metrics	
Usage	
Downloads:	693
Views:	22
ÖPLUMX	View details

#### Latest version

Version 1 Published: 12 Jun 2023 10.17632/zp4nf2dxbh.1 DOI:

View details >

#### Cite this dataset

Aworinde, Halleluyah; Adebayo, Segun; Akinwunmi, Akinwale; Alabi, Olufemi; Ayandiji, Adebamiji; Oke, Olaide; Oyebamiji, Abel; Adeyemo, Adetoye; Sakpere, Aderonke; Echetama, Kizito (2023), "Poultry Vocalization Signal Dataset for Early Disease Detection", Mendeley Data, V1, doi: 10.17632/zp4nf2dxbh.1

#### Copy to clipboard

• < >									🔒 plu	.mx					Ì								( <sup>1</sup> ) +
M A G III II	L (ð)	-1 -	N	<u>ب</u>		~	D		A	C	0	0	A		9	6	6	D	R	0	G	DCD	🏅 PlumX -
PlumX Metrics																G	G			<b>W</b>			Sign in (
																						Embe	d PlumX Metrie
	I	Poultry V Disease I Publication Year	Detect		Signa	al Da	atase	t for Ea	arly														715 Usage
<ul> <li>Home</li> <li><u>Overview</u></li> <li>Ighlights</li> </ul>	~	Metrics I USAGE Downloa Mendel Views Mendel	ds		6	15 93 93 22 22	The ai access Poultr 346 au health 139 au folder forma Biblic DOI: 1 URL II 2; https: https:	set Desci im of gene sible and o ry farm ma udio signa udio files, udio files, thas 121 fi t. ographic 10.17632/: D: https:// p://dx.doi.or //dx.doi.or //dx.doi.or	erating t uality n anagem I files w nd unhe noise fo les. The Detail 2p4nf2d data.me org/10.1 g/10.17	this data nachine ent. The hich are ealthy. T older ha a audio s xbh.1 <i>z</i> endeley. 17632/z 632/zp	learnin e datase e divideo he healt s 86, wh files are com/da p4nf2dx	g data t cont d into thy fo nile ur saved tasets kbh.1 h.1 a	aset for tains a three f lder co nhealth d in .wa s/zp4nf. 2;	total of folders: ntains y v file 2dxbh									

Aworinde, Halleluyah; Adebayo, Segun; Akinwunmi, Akinwale; Alabi, Olufemi; Ayandiji, Adebamiji; Oke, Olaide; Oyebamiji, Abel; Adeyemo, Adet Aderopke: Echetama, Kizita

## **INSIGHTS FROM DATASET FEATURES**

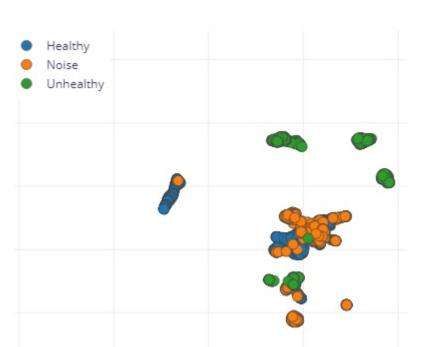
MFCC Features

Spectrogram Features

Healthy
 Noise
 Unhealthy

Healthy Noise

### MFE Features



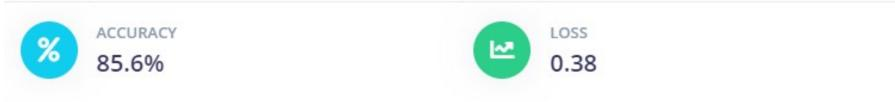
## **INSIGHTS FROM MODEL TRAINING**

### Effect of Data Argumentation of Trained Model

Add noise	None	Low	High	Low	High	High	High
Mask time bands	None	None	None	Low	High	High	Low
Mask frequency bands	None	None	None	Low	High	None	None
Accuracy	96.4%	87.8%	80.2%	72.8%	39.0%	60.1%	57.8%
F1-score	96.3%	87.3%	79.6%	70%	28.3%	58%	55.3%
Loss	0.14	0.36	0.46	0.69	1.27	0.87	0.89

### Performance of Neural Network Training using MFCC Features

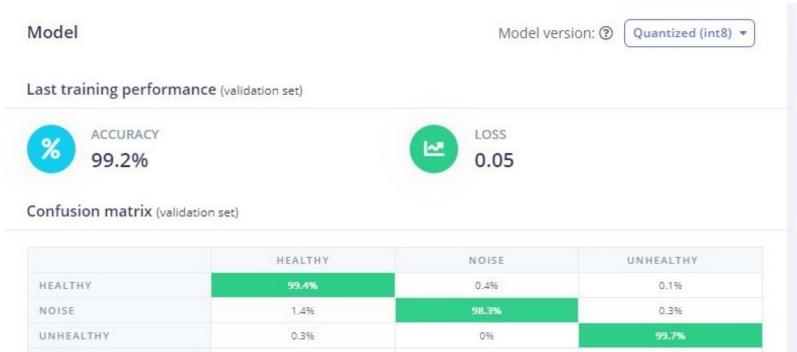
Last training performance (validation set)



### Confusion matrix (validation set)

	HEALTHY	NOISE	UNHEALTHY
HEALTHY	91.3%	4.9%	3.8%
NOISE	23.3%	72.2%	4.5%
UNHEALTHY	8.5%	1.7%	89.8%
F1 SCORE	0.86	0.79	0.90

# Performance of Neural Network Training using Spectrogram Features



0.99

0.99

1.00

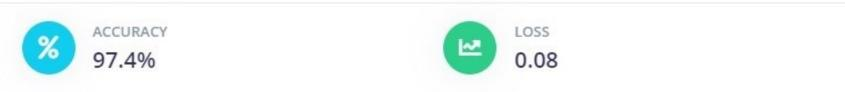
Data explorer (full training set) ⑦

F1 SCORE

### Performance of Neural Network Training using MFE Features

Model

#### Last training performance (validation set)



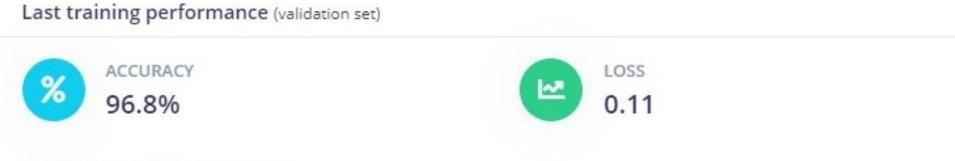
Model version: ③

Quantized (int8) -

#### Confusion matrix (validation set)

	HEALTHY	NOISE	UNHEALTHY
IEALTHY	99.7%	0.2%	0.1%
NOISE	8.7%	91.2%	0.1%
INHEALTHY	0.4%	0%	99.6%
1 SCORE	0.97	0.95	1.00

### Performance of Neural Network Training using MFE & MFCC Features



### Confusion matrix (validation set)

	HEALTHY	NOISE	UNHEALTHY
HEALTHY	97.4%	1.9%	0.7%
NOISE	6.1%	93.2%	0.7%
UNHEALTHY	0.5%	0.1%	99.4%
F1 SCORE	0.97	0.95	0.99

## RESULTS

Types of Model	Model Accuracy	F1 Score	Loss
MFCC Features-based	85.6%	85%	0.38
Spectrogram Features-based	99.2%	99.3%	0.05
MFE Features-based	97.4%	97.3%	0.08
MFCC & Spectrogram Features-based	98.4%	98.6%	0.06
MFCC & MFE Features-based	96.8%	97%	0.11

## Team Composition



Dr. Halleluyah Aworinde Machine Intelligence



Dr. Akinwale Akinwunmi Cloud Computing



Dr. Adebamiji Ayandiji Agricultural & Rural Extension Specialist



Echetama Kizito Chizitere Student



OKE OLAIDE FELICIA Student



Dr. Segun Adebayo IoT/Hardware



Prof. Olufemi Alabi Animal Scientist



We are still learning, we open to support and collaboration

E-mail: aworinde.halleluyah@bowen.edu.ng





## THANK YOU...